

# VIDEO TO VIDEO ENHANCEMENT AND OBJECT DETECTION IN VIDEO WITH LOW CLARITY USING HISTOGRAM

Keerthy C<sup>1</sup>, Vysak Valsan<sup>2</sup>

Department of Electronics and Communication Engineering, Jawaharlal College Of Engineering and Technololgy, Mangalam, Lakkidi, Ottappalam, Palakkad, Kerala, India <sup>1</sup>Keerthykrishna1995@gmail.com

#### Abstract

Calculation of the important features of an image is done using featured detection which is a technique used in image processing. Objet detection uses Histogram as feature descriptor .We are using two enhancement techniques histogram equalization and image sharpening. These two techniques are used to convert a video with low clarity to high clarity to produce a better object detection and tracking. This makes the work more suitable for video surveillance cameras, Medical imaging etc.

Keywords: Dynamic data networks(DBNs), ISO(International standards organisation), Human computer interaction(HCI)

# **1.** INTRODUCTION

Video surveillance is an active topic which tries to detect, recognize and track objects over a sequence of images. Getting an information about what to track is an important task. An efficient tracking algorithm requires an object detection method either to every frames or to the frame which appears first in the video. Many representation schemes such as spatial region template, nonparametric histogram were used in visual tracking system already. In our proposed are introducing system we an video enhancement technique in which each frames are taken and processed separately. This enhancement technique increases the quality of the image and makes the detection process more easier by increasing the score value.

#### 2 PROPOSED SYSTEM

The proposed system consist of two phases one is the object detection and object tracking method. The overall block diagram is given below. The block diagram of the proposed technique is given in figure 3. The proposed system also has an enhancement technique which increases the quality of the video which makes it more suitable for object detection.

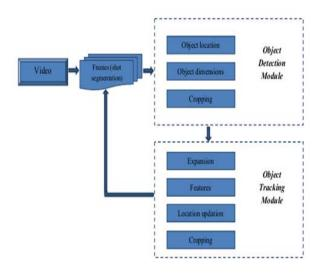


Fig 1 Block diagram of proposed technique

## **3 ARCHITECTURE**

The proposed architecture consist of three steps which includes object identification, object detection, object tracking. The processed frames are undertaken for image enhancement which includes CLAHE and image sharpening.

#### A. OBJECT DETECTION MODULE

Initially the frame is selected where the object is suppose to be .Shot segmentation is carried out to convert the video to frames immediately after this background subtraction is done and hence the object is identified and cropped out as images.

Shot segmentation Initially Shots are made from video which are non overlapping units. The shot segmentation is used in applications such as video retrieval, video watermarking etc. Here we are using Wavelete Transform Based Shot Segmentation in which each units are added with noise and objects in the video.

**B. OBJECT TRACKING MODULE** 

In successive frames the objects are tracked by processing the frames by finding successive position of the object. Soon after tracking the object in first frame the second frame is considered and the same process is repeated. By keeping the initial frame as reference the object in the second frame is also detected. Let c1 be the cropped image from the first frame and c2 be the cropped images from the second frame. The location is kept if c1=c2

The proposed code for the system:

Convert input video to frames using shot			
segmentation for all frames			
Read the current frame			
$\{LO\}=\{LO_1, LO_2, \dots, LO_{n-m}\}$ Object			
subtraction is done to identify object			
Calculate the object dimensions OC <sub>x</sub> (i),			
OW(i), OH(i)			
Crop the object from the frame using the			
obtained parameter			
Crop the required image from the next			
frame using the first frame as reference			
The condition to be satisfied is $c_1=c_2$ if			
so keep the location			
Else expand the dimension			
Required parameters are calculated den <sub>i</sub> ,			
his <sub>i</sub> ,cori, wavm <sub>i</sub>			
Save the cropped images			

## c. RESULT AND DISCUSSION

In section C implementation screenshots of various techniques are given. The performance ansalysis of various techniques are to be discussed in section E.

**D. IMPLEMENTATION SCREENSHOTS** The screenshots of images after applying various techniques are given below. Here the original frames are considered first and then the CLAHE method is applied for better quality the images are sharpened using image sharpening.



Fig 2 cropped images of original frames



Fig 3 cropped images of CLAHE applied frames

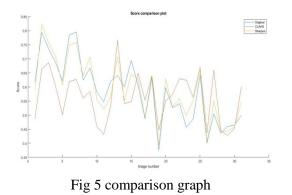


Fig 4 cropped images of sharpening applied to frames

# E. PERFORMANCE ANALYSIS

In this section the performance of all methods are evaluated and analyzed. Score value is the basic parameter used for the evaluation. The performance of each technique is plotted and is compared with other techniques to find the increase in score value. Frames with high score value are more efficient. The score value after each method along with the score value of the original frame is listed below.

TABLE 1 SCORE VALUE		
ORIGINAL	CLAHE	SHARPENED
SCORE	SCORE	SCORE
0.5511	0.4827	0.5263
0.7684	0.6327	0.6942
0.7064	0.5820	0.6414
0.6612	0.5462	0.5992
0.5676	0.4971	0.5420
0.6819	0.6131	0.6684
0.6905	06209	0.6770
0.5980	0.4946	0.5438
0.6608	0.5462	0.5979
0.5193	0.4549	0.4959
0.4885	0.4279	0.4665
0.5159	0.5253	0.5728
0.7037	0.7069	0.7082
0.5038	0.5315	0.5585
0.5889	0.5423	0.5912
0.6044	0.6412	0.6591
0.4852	0.5760	0.5134
0.5990	0.6338	0.6711
0.3849	0.4601	0.4063
0.6225	0.5452	0.5790
0.5229	0.5661	0.5523
0.5540	0.6628	0.5893
0.4941	0.5659	0.5034
0.5508	0.4798	0.4886
0.6593	0.7108	0.6493
0.3970	0.4267	0.4153
0.5468	0.5955	0.5488
0.4130	0.4334	0.4533
0.4042	0.4204	0.4433
0.4173	0.4115	0.4373
0.5399	0.5565	0.5407
1	•	



It can be found that the images after applying CLAHE increases the score value. The graph before applying equalization and before applying equalization are given below.




Fig 5 Before applying CLAHE




Fig 6 After applying CLAHE

#### F. CONCLUSION

In this paper 3 task are performed which includes object identification object detection and object tracking which make use of segmentation and featured extraction. The score values of various techniques are compared and evaluated. The highest score value is 0.7082 increase from 0.7037 in original frame.

#### ACKNOWLEDGEMENT

This project was guided by Mr. Vysak Valsan ans is successfully completed. Assistant Professor, Department of Electronics and Communication Engineering ,Jawaharlal College of Engineering and Technology.

#### REFERENCES

1 )Abdol-Reza Mansouri and Amar Mitiche "REGION TRACKING VIA LOCAL STATISTICS AND LEVEL SET PDESH5AIC6 [mansouri,mitiche]@@inrs telecom.uquebec.ca 2 )Ming Hoand Xingbo Sun "A MODIFIED RETINEXALGORITHMBASEDONWAVELETETRANSFORMATION" (2010)secondinternationalconferenceofMultimediaandInformation Technology

3 )Sina Farsiu Michael Elad and Peyman Milansafar "VIDEO- TO- VIDEO DYNAMIC SUPER RESOLUTION FOR GREYSACLE AND COLOUR SEQUENCE" Hindawi publishing corporation EURASIP Journal on Applied Signal Processing Volume 2006.

4) C.Tomasi and R.Manduchi "BILATERAL FILTERING FOR GRAY AND COLOR IMAGES"Computer Science Department Stanford University

5 )Xiao Chen "APPLICATION OF MATLAB IN MOVING ABJECT DETECTING ALGORITHM" 2008 International Seminar on Future BioMedical Information Engineering.

6) Daniel Cremers Member. IEEE"DYNAMICAL STATISTICAL SHAPE PRIORS FOR LEVEL SET BASED TRACKING"IEEE transactions on pattern analysis and machine intelligence, VOL 28 ,NO 8,AUGUST 2006

7) Yingithan Dendeoglu"MOVING OBJECT AND DETECTION TRACKING AND CLASSIFICATION **SMART** FOR VIDEO SURVEILLANCE" department of computer enginewering and institute of engineering and science.

8) "OBJECT DETECTION AND TRACKING IN VIDEO USING KALMAN FILTER" International journal of research in advanced engineering technologies Volume 5,Issue 5 OCT 2016

9) Madhur Mehta, Chandni Goyal, M.C.Sivastava, R.C.Jain "REAL TIME OBJECT DETECTION AND TRACKING:HISTOGRAM MATCHING AND KALMAN FILTER APPROACH" IEEE Volume 5 (2010)

10) Wei Li Xiagin Zhang and Weiming Hu "contour tracking with abrupt motion" National Lboratory of pattern recognition, Institute of Automation, Chinese Academy of Sciences, Beijing, china