

DEVELOPMENT OF INTRUSION DETECTION SYSTEM FOR MULTI-LAYERED WEB APPLICATIONS

Narendra Kumar, N.¹, Sai Sahit Nalluri.²

¹ Assistant professor, Department of computer science, MVGR College of Engineering, India ² Bachelors of computer science, GITAM University, Visakhapatnam, India

Abstract

Internet services and applications have become an inextricable part of daily life, enabling communication and the management of personal information from anywhere. To accommodate this increase in application and data complexity, web services have moved to a multi-tiered design wherein the web server runs the application front-end logic and data is outsourced to a database or file server.

In this paper, we present Double Guard, an Intrusion detection(IDS) system that models the network behavior of user sessions across both the front-end web server and the back-end database. By monitoring both web and subsequent database requests, we are able to ferret out attacks that independent IDS would not be able to identify. Furthermore, we quantify the limitations of any multi-tier IDS in terms of training sessions and functionality coverage. We implemented Double Guard using an Apache web server with MySQL and lightweight virtualization. We then collected and processed real-world traffic over a 15-day period of system deployment in both dynamic and static web applications. Finally, using Double Guard, we were able to expose a wide range of attacks with 100% accuracy while maintaining 0% false positives for static web services and 0.6% false positives for dynamic web services.

Index Terms: Multi-tier, MYSQL, Apache web server

I. INTRODUCTION

Web-delivered services and applications have increased in both popularity and complexity over the past few years. Daily tasks, such as banking, travel, and social networking, are all done via the web. Such services typically employ a web server front-end that runs the application user interface logic, as well as a back-end server that consists of a database or file server. Due to their ubiquitous use for personal and/or corporate data, web services have always been the target of attacks. These attacks have recently become more diverse, as attention has shifted from attacking the front-end to exploiting vulnerabilities of the web applications in order to corrupt the back-end database system (e.g., SQL injection attacks). A plethora of Intrusion Detection Systems (IDS) currently examine network packets individually within both the web server and the database system. However, there is very little work being performed on multi-tiered Anomaly Detection (AD) systems that generate models of network behavior for both web and database network interactions.

In such multi-tiered architectures, the back-end database server is often protected behind a firewall while the web servers are remotely accessible over the Internet. Unfortunately, though they are protected from direct remote attacks, the back-end systems are susceptible to attacks that use web requests as a means to exploit the back-end.

To protect multi-tiered web services, Intrusion detection systems (IDS) have been widely used to detect known attacks

by matching misused traffic patterns or signatures. A class of IDS that leverages machine learning can also detect unknown attacks by identifying abnormal network traffic that deviates from the so-called "normal" behavior previously profiled during the IDS training phase. Individually, the web IDS and the database IDS can detect abnormal network traffic sent to either of them. However, we found that these IDS cannot detect

INTERNATIONAL JOURNAL OF CURRENT ENGINEERING AND SCIENTIFIC RESEARCH (IJCESR)

cases wherein normal traffic is used to attack the web server and the database server. For example, if an attacker with non-admin privileges can log in to a web server using normal-user access credentials, he/she can find a way to issue a privileged database query by exploiting vulnerabilities in the web server. Neither the web IDS nor the database IDS would detect this type of attack since the web IDS would merely see typical user login traffic and the database IDS would see only the normal traffic of a privileged user. This type of attack can be readily detected if the database IDS can identify that a privileged request from the web server is not associated with user-privileged access. Unfortunately, within the current multi-threaded web server architecture, it is not feasible to detect or profile such causal mapping between web server traffic and DB server traffic since traffic cannot be clearly attributed to user sessions.

In this paper, we present Double Guard, a system used to detect attacks in multi-tiered web services. Our approach can create normality models of isolated user sessions that include both the web front-end (HTTP) and back-end (File or SQL) network transactions. To achieve this, we employ a in different containers so that each one was isolated from the rest. As ephemeral containers can be easily instantiated and destroyed, we assigned each client session a dedicated container so that, even when an attacker may be able to compromise a single session, the damage is confined to the compromised session; other user sessions remain unaffected by it.

Using our prototype, we show that, for websites that do not permit content modification from users, there is a direct causal relationship between the requests received by the front-end web server and those generated for the database back-end. In fact, we show that this causality-mapping model can be generated accurately and without prior knowledge of web application functionality. Our experimental evaluation. using real-world network traffic obtained from the web and database requests of a large center, showed that we were able to extract 100% of functionality mapping by using as few as 35 sessions in the training phase. Of course, we also showed that this depends on the size and functionality of the web service or application.

lightweight virtualization technique to assign each user's web session to a dedicated container, an isolated virtual computing environment. We use the container ID to accurately associate the web request with the subsequent DB queries. Thus, Double Guard can build a causal mapping profile by taking both the web server and DB traffic into account.

We have implemented our Double Guard architecture container using OpenVZ, and performance testing shows that it has reasonable performance overhead and is practical for most web applications. When the request rate is moderate (e.g., under 110 requests per second), there is overhead in comparison to almost no an unprotected vanilla system. Even in a worst case scenario when the server was already overloaded, we observed only 26% performance overhead. The container-based web architecture not only fosters the profiling of causal mapping, but it also provides an isolation that prevents future session-hijacking Within lightweight attacks. а virtualization environment, we ran many copies of the web server instances

However, it does not depend on content changes if those changes can be performed through a controlled environment and retrofitted into the training model. We refer to such sites as "static" because, though they do change over time, they do so in a controlled fashion that allows the changes to propagate to the sites' normality models.

In addition to this static website case, there are web services that permit persistent back-end data modifications. These services, which we call dvnamic. allow HTTP requests to include parameters that are variable and depend on user input. Therefore, our ability to model the causal relationship between the front-end and back-end is not always deterministic and depends primarily upon the application logic. For instance, we observed that the back-end queries can vary based on the value of the parameters passed in the HTTP requests and the previous application state. Sometimes. the same application's primitive functionality (i.e., accessing a table) can be triggered by many different web pages. Therefore, the resulting mapping between web and database requests can range from one to many, depending on the value of the parameters passed in the web request.

To address this challenge while building a mapping model for dynamic web pages, we first generated an individual training model for the basic operations provided by the web services. We demonstrate that this approach works well in practice by using traffic from a live blog where we progressively modeled nine operations. Our results show that we were able to identify all attacks, covering more than 99% of the normal traffic as the training model is refined.

Modeling for Static Websites

In the case of a static website, the nondeterministic map-ping does not exist as there are no available input variables or states for static content. We can easily classify the traffic collected by sensors into three patterns in order to build the mapping model. As the traffic is already separated by session, we begin by iterating all of the sessions from 1 to N. For each rm 2 REQ, we maintain a set ARm to record the IDs of sessions in which rm appears. The same holds for the database queries; we have a set AQs for each qs 2 SQL to record all the session IDs. To produce the training model, we leverage the fact that the same mapping pattern appears many times across different sessions. For each ARm, we search for the AOs that equals the ARm. When ARm = AQs, this indicates that every time rm appears in a session then qs will also appear in the same session, and vice versa.

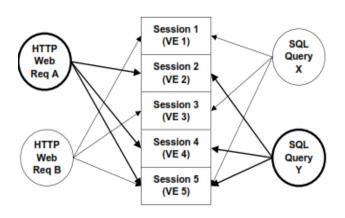


Fig 1: Deterministic Mapping Using Session ID of the Container (VE).

Given enough samples, we can confidently


extract a map-ping pattern rm ! qs. Here, we use a threshold value t so that if the mapping appears in more than t sessions (e.g., the cardinality of ARm or AQs is greater than t), then a mapping pattern has been found. If such a pattern appears less than t times, this indicates that the number of training sessions is insufficient. In such a case, scheduling more training sessions is recommended before the model is built, but these patterns can also be ignored since they may be incorrect mappings. In our experiments, we set t to 3, and the results demonstrate that the requirement was easily satisfied for a static website with a relatively low number of training sessions. After we confirm all deterministic mappings, we remove these matched requests and queries from REQ and SQL respectively. Since multiple requests are often sent to the web server within a short period of time by a single user operation, they can be mapped together to the same AQs. Some web requests that could appear separately are still present as a unit. For example, the read request always precedes the post request on the same web page. During the training phase, we treat them as a single instance of web requests bundled together unless we observe a case when either of them appears separately.

Our next step is to decide the other two mapping patterns by assembling a white list for static file requests, including JPG, GIF, CSS, etc. HTTP requests for static files are placed in the EQS set. The remaining requests are placed in REQ; if we cannot find any matched queries for them, they will also be placed in the EQS set. In addition, all remaining queries in SQL will be considered as No Matched Request cases and placed into N M R.

Figure 1 illustrates the use of the session ID provided by the container (VE) in order to build the deterministic mapping between http requests and the database requests. The request rA has the set ARA of f2, 4, 5g, which equals to AQY. Therefore, we can decide a Deterministic Mapping rA ! qY.

We developed an algorithm that takes the input of training dataset and builds the mapping model for static websites. For each unique HTTP request and database query, the algorithm assigns a hash table entry, the key of the entry is the request or query itself, and the value of the hash entry is AR for the request or AQ for the query respectively. The algorithm generates the mapping model by considering all three mapping patterns that would happen in static websites. The algorithm below describes the training process.

Table 1: Static Model Building Algorithm



Testing for Static Websites

Once the normality model is generated, it can be employed for training and detection of abnormal behavior. During the testing phase, each session is compared to the normality model. We begin with each distinct web request in the session and, since each request will have only one mapping rule in the model, we simply compare the request with that rule. The testing phase algorithm is as follows:

If the rule for the request is Deterministic Mapping r ! Q (Q 6= ;), we test whether Q is a subset of a query set of the session. If so, this request is valid, and we mark the queries in Q. Otherwise, a violation is detected and considered to be abnormal, and the session will be marked as suspicious.

If the rule is Empty Query Set r ! ;, then the request is not considered to be abnormal, and we do not mark any database queries. No intrusion will be reported.

check to see if they are in the set N M R. If so, we mark the query as such.

Any untested web request or unmarked database query is considered to be abnormal. If either exists within a session, then that session will be marked as suspicious.

In our implementation and experimenting of the static test-ing website, the mapping model contained the Deterministic Mappings and Empty Query Set patterns without the No Matched Request pattern. This is commonly the case for static websites. As expected, this is also demonstrated in our experiments in section V.

Modeling of Dynamic Patterns

In contrast to static web pages, dynamic web pages allow users to generate the same web query with different param-eters. Additionally, dynamic pages often use POST rather than GET methods to commit user inputs. Based on the web server's application logic, different inputs would cause different database queries. For example, to post a comment to a blog article, the web server would first query the database to see the existing comments. If the user's comment differs from previous comments, then the web server would automatically generate a set of new queries to insert the new post into the back-end database. Otherwise, the web server would reject the input in order to prevent duplicated comments from being posted (i.e., no corresponding SQL query would be issued.) In such cases, even assigning the same parameter values would cause different set of queries, depending on the previous state of the website. Likewise, this non-deterministic mapping case (i.e., one-to-many mapping) happens even after we normalize all parameter values to extract the structures of the web requests and queries. Since the mapping can appear differently in different cases, it becomes difficult to identify all of the oneto-many mapping patterns for each web request. Moreover, when different operations occasionally overlap at their possible query set, it becomes even harder for us to extract the one-to-many mapping for each operation by comparing matched requests and queries across the sessions.

For the remaining unmarked database queries, we

Since the algorithm for extracting mapping

patterns in static pages no longer worked for the dynamic pages, we created another training method to build the model. First, we tried to categorize all of the potential single (atomic) operations on the web pages. For instance, the common possible operations for users on a blog website may include reading an article, posting a new article, leaving a comment, visiting the next page, etc. All of the operations that appear within one session are permutations of these operations. If we could build a mapping model for each of these basic operations, then we could compare web requests to determine the basic operations of the session and obtain the most likely set of queries mapped from these operations. If these single operation models could not cover all of the requests and queries in a session, then this would indicate a possible intrusion.

Interestingly, our blog website built for testing purposes shows that, by only modeling nine basic operations, it can cover most of the operations that appeared in the real captured traffic. For each operation (e.g., reading an article), we build the model as follows. In one session, we perform only a single read operation, and then we obtain the set of triggered database queries. Since we cannot ensure that each user perform only a single operation within each session in real traffic, we use a tool called Selenium [15] to separately generate training traffic for each operation. In each session, the tool performs only one basic operation. When we repeat the operation multiple times using the tool, we can easily substitute the different parameter values that we want to test (in this case, reading different articles). Finally, we obtain many sets of queries from one session and assemble them to obtain the set of all possible queries resulting from this single operation.

By placing each rm, or the set of related requests Rm, in different sessions with many different possible inputs, we obtain as many candidate query sets fQn, Qp, Qq ...g as possible. We then establish one operation mapping model Rm ! Qm (Qm = Qn [Qp [Qq [:::), wherein Rm is the set of the web requests for that single operation and Qm includes the possible queries triggered by that operation. Notice that this mapping model includes both deterministic and non-deterministic mappings and

the set EQS is still used to hold static file requests. As we are unable to enumerate all the possible inputs of a single operation (particularly write type operations), the model may incur false positives.

Detection for Dynamic Websites

Once we build the separate single operation models, they can be used to detect abnormal sessions. In the testing phase, traffic captured in each session is compared with the model. We also iterate each distinct web request in the session. For each request, we determine all of the operation models that this request belongs to, since one request may now appear in several models. We then take the entire corresponding query sets in these models to form the set CQS. For the testing session i, the set of DB queries Qi should be a subset of the CQS. Otherwise, we would find some unmatched queries. For the web requests in Ri, each should either match at least one request in the operation model or be in the set EQS. If any unmatched web request remains, this indicates that the session has violated the mapping model.

For example, consider the model of two single operations such as Reading an article and Writing an Article. The mapping models are READ! RQ and WRITE! WQ, and we use them to test a given session i. For all the requests in the session, we then find that each of them either belongs to request set READ or W RIT E. (You can ignore set EOS here). This means that there are only two basic operations in the session, though they may appear as any of their permutations. Therefore, the query set Qi should be a subset of RQ [W Q, which is CQS. Otherwise, queries exist in this session that does not belong to either of the operations, which is inconsistent with the web requests and indicates a possible intrusion. Similarly, if there are web requests in the session that belong to none of the operation models, then it either means that our models haven't covered this type of operation or that this is an abnormal web request. According to our algorithm, we will identify such sessions as suspicious so that we may have false positives in our detections. We discuss the false positive detection rate further in Section V.

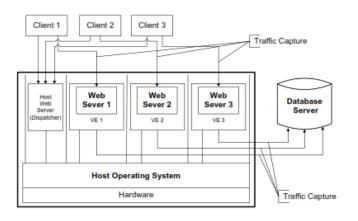


Fig 2: The overall architecture of our prototype

PERFORMANCE EVALUATION

We implemented a prototype of Double Guard using a web server with a back-end DB. We also set up two testing websites, one static and the other dynamic. To evaluate the detection results for our system, we analyzed four classes of attacks, as discussed in Section III, and measured the false positive rate for each of the two websites.

A. Implementation

In our prototype, we chose to assign each user session into a different container; however this was a design decision. For instance, we can assign a new container per each new IP address of the client. In our implementation, containers were recycled based on events or when sessions time out. We were able to use the same session tracking mechanisms as implemented by the Apache server (cookies, mod user track, etc) because lightweight virtualization containers do not im-pose high memory and storage overhead. Thus, we could maintain a large number of parallel-running Apache instances similar to the Apache threads that the server would maintain in the scenario without containers. If a session timed out, the Apache instance was terminated along with its container. In our prototype implementation, we used a 60-minute timeout due to resource constraints of our test server. However, this was not a limitation and could be removed for a production environment where long-running processes are required. Fig-ure 9 depicts the architecture and session assignment of our prototype, where the host web server works as a dispatcher.

Initially, we deployed a static testing website

using the Joomla Content Management System. In this static web-site, updates can only be made via the back-end management interface. This was deployed as part of our center website in production environment and served 52 unique web pages. For our analysis, we collected real traffic to this website for more than two weeks and obtained 1172 user sessions.

To test our system in a dynamic website scenario, we set up a dynamic Blog using the Word press blogging software. In our deployment, site visitors were allowed to read, post, and comment on articles. All models for the received front-end and back-end traffic were generated using this data.

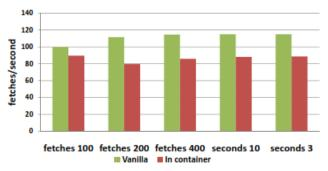


Fig 3: Performance evaluation using http load. The overhead is between 10.3% to 26.2%

We discuss performance overhead, which is common for both static and dynamic models, in the following section. In our analysis, we did not take into consideration the potential for caching expensive requests to further reduce the end-to-end latency; this we left for future study.

B. Container Overhead

One of the primary concerns for a security system is its performance overhead in terms of latency. In our case, even though the containers can start within seconds, generating a container on-the-fly to serve a new session will increase the response time heavily. To alleviate this, we created a pool of web server containers for the forthcoming sessions akin to what Apache does with its threads. As sessions continued to grow, our system dynamically instantiated new containers. Upon completion of a session, we recycled these containers by reverting them to their initial clean states.

The overhead of the server with container architecture was measured using a machine with the following specifications: 4 cores 2.8GHz CPU,

8GB memory, 100MB/s NIC card, and CentOS 5.3 as the server OS. Our container template used Ubuntu 8.0.4 with Apache 2.2.8, and PHP 5.2.4. The size of the template was about 160MB, and Mysql was configured to run on the host machine. Our experiment showed that it takes only a few seconds for a container to start up, and our server can run up to 250 web server instances to form the pool of containers. Beyond this point, we observed a dramatic performance downgrade of the web server instances.

We evaluated the overhead of our containerbased server against a vanilla web server. In order to measure throughput and response time, we used two web server benchmark tools: http load and auto bench. The testing website was the dynamic blog website, and both vanilla web server and the container-based web server connected to the same MySQL database server on the host machine. For the container-based server, we maintained a pool of 160 web server instances on the machine.

For the http load evaluation, we used the rate of 5 (i.e., it emulated 5 concurrent users). We tested under the parameters of 100, 200, and 400 total fetches, as well as 3 and 10 seconds of fetches. For example, in the 100-fetches bench-mark, http load fetches the URLs as fast as it can 100 times.

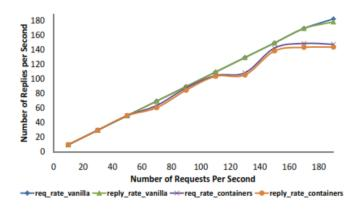


Fig 4: Performance evaluation using auto bench.

Similarly, in the 10 seconds benchmark, http load fetches the URLs as fast as it can during the last 10 seconds. We picked 15 major URLs of the website and tested them against both servers. Figure 3 shows our experiment results.

The value of fetches per second in the http load results is the most important indicator to reflect web server throughput performance. From the figure, we can observe that the over-head varied from 10.3% to 26.2%, under the full working load. When we put the parameters at 3 and 10 seconds, the overhead was about 23%.

We also tested using auto bench, which is a Perl script wrapper around httperf. It can automatically compare the performance of two websites. We tested demanding rate ranging from 10 to 190, which means that a series of tests started at 10 requests per second and increased by 20 requests per second until 190 requests per second were being requested; any responses that took longer than 10 seconds to arrive were counted as errors. We compared the actual requests rates and the replay rates for both servers.

Figure 4 shows that when the rate was less than 110 concurrent sessions per second, both servers could handle re-quests fairly well. Beyond that point, the rates in the container-based server showed a drop: for 150 sessions per second, the maximum overhead reflected in the reply rate was around 21% (rate of 130). Notice that 21% was the worst case scenario for this experiment, which is fairly similar to 26.2% in the http load experiment. When the server was not overloaded, and for our server this was represented by a rate of less than sessions per 110 concurrent second, the performance overhead was negligible.

Figure 5 depicts the time needed for starting a container. As we opened 50 containers in a row, the average time was about 4.2 seconds.

C. Static website model in training phase

For the static website, we used the algorithm in Section IV-B to build the mapping model, and we found that only the Deterministic Mapping and the Empty Query Set Mapping patterns appear in the training sessions. We expected that the No Matched Request pattern would appear if the web application had a cron job that contacts back-end database

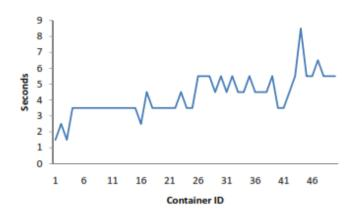


Fig 5: Time for starting a new container

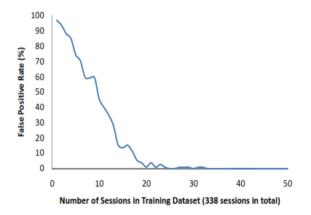


Fig 6: False Positives vs Training Time in Static Website.

Server; however, our testing website did not have such a cron job. We first collected 338 real user sessions for a training dataset before making the website public so that there was no attack during the training phase.

We used part of the sessions to train the model and all the remaining sessions to test it. For each number on the x-axis of Figure 6, we randomly picked the number of sessions from the overall training sessions to build the model using the algorithm, and we used the built model to test the remaining sessions. We repeated each number 20 times and obtained the average false positive rate (since there was no attack in the training dataset). Figure 6 shows the training process. As the number of sessions used to build the model increased, the false positive rate decreased (i.e., the model became more accurate). From the same figure, we can observe that after taking 35 sessions, the false positive rate decreased and stayed at 0. This implies that for our testing static website, 35 sessions for training would be sufficient to correctly build the entire model. Based on this training process accuracy graph, we can determine a proper time to stop the training.

D. Dynamic modeling detection rates

We also conducted model building experiments for the dynamic blog website. We obtained 329 real user traffic sessions from the blog under daily workloads. During this 7-day phase, we made our website available only to internal users to ensure that no attacks would occur. We then generated 20 attack traffic sessions mixed with these legitimate sessions, and the mixed traffic was used for detection.

The model building for a dynamic website is different from that for a static one. We first manually listed 9 common operations of the website, which are presented in Table I. To build a model for each operation, we used the automatic tool Selenium to generate traffic. In each session, we put only a single operation, which we iterated 50 times with different values in the parameters. Finally, as described in Section IV-D, we obtained separate models for each single operation. We then took the built models and tested them against all 349 user sessions to evaluate the detection performance. Figure 7 shows the ROC curves for the testing results. We built our models with different numbers of operations, and each point on the curves indicates a different Threshold value. The threshold value is defined as the number of HTTP requests or SQL queries in a session that are not matched with the normality model. We varied the threshold value from 0 to 30 during the detection. As the ROC curves depict, we could always achieve a 100% True Positive Rate when doing strict detection (threshold of 0) against attacks in our threat model. With a more accurate model, we can reach 100% sensitivity with a lower False Positive rate. The nature of False Positives comes from the fact that our manually extracted basic operations are not sufficient to cover all legitimate user behaviors. In figure 14, if we model 9 basic operations, we can reach 100% Sensitivity with 6% False Positive rate. In the case of 23 basic operations, we achieve the False Positive rate of 0.6%. This is part of the learning process illustrated in this paper, by extending the learning step to include more operations we can create a more robust model and further reduce the false positives.

E. Attack Detection

Once the model is built, it can be used to detect malicious sessions. For our static website testing, we used the production website, which has regular visits of around 50-100 sessions per day. We collected regular traffic for this production site, which totaled 1172 sessions.

For the testing phase, we used the attack tools listed in Table II to manually launch attacks against the testing website, and we mixed these attack sessions with the normal traffic obtained during the training phase. We used the sqlmap, which is an automatic tool that can generate SQL injection attacks. Nikto, a web server scanner tool that performs

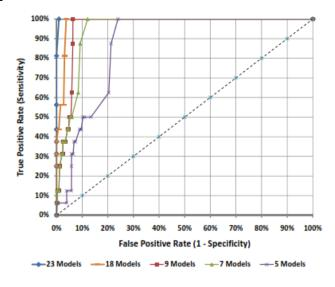


Fig 7: ROC curves for dynamic models.

Comprehensive tests and Metasploit were used to generate a number of web server-aimed http attacks (i.e., a hijack future session attack). We performed the same attacks on both Double Guard and a classic 3-tier architecture with a network IDS at the web server side and a database IDS at the database side. As there is no popular anomaly-based open source network IDS available, we used Snort as the network IDS in front of the web server, and we used GreenSQL as the database IDS. For Snort IDS, we downloaded and enabled all of the default rules from its official website. We put GreenSQL into database firewall mode so that it would automatically whitelist all queries during the learning mode and block all unknown queries during the detection mode. Table II shows the experiment results where Double Guard was able to detect most of the attacks and there were 0 false positives in our static website testing.

Furthermore, we performed the same test for the dynamic blog website. In addition to the real traffic data that we captured for plotting the ROC curves, we also generated 1000 artificial traffic sessions using Selenium and mixed the attack sessions together with all of them. As expected, the models for the dynamic website could also identify all of the same attack sessions as the static case. In the following section, we will discuss the experiment results in Table II in more detail based on these four attack scenarios in Section III-C.

Privilege Escalation Attack: For Privilege Escalation Attacks, according to our previous discussion, the attacker visits the website as a normal user aiming to compromise the web server process or exploit vulnerabilities to bypass authentication. At that point, the attacker issues a set of privileged (e.g., admin-level) DB queries to retrieve sensitive information. We log and process both legitimate web requests and database queries in the session traffic, but there are no mappings among them. IDSs working at either end can hardly detect this attack since the traffic they capture appears to be legitimate. However, Double Guard separates the traffic by sessions. If it is a user session, then the requests and queries should all belong to normal users and match structurally. Using the mapping model that we created during the training phase, Double Guard can capture the unmatched cases.

Operation	Snort	GSQL	DG	
Privilege Escalation (WordPress Vul)	No	No	Yes	
Web Server aimed attack (nikto)	Yes	No	Yes	
SQL Injection (sqlmap)	No	Yes	Yes	
DirectDB	No	No	Yes	
linux/http/ddwrt_cgibin_exec*	No	No	Yes	
linux/http/linksys_apply_cgi*	No	No	Yes	
linux/http/piranha_passwd_exec*	No	No	Yes	
unix/webapp/oracle_vm_agent_utl*	No	No	Yes	
unix/webapp/php_include*	Yes	No	Yes	
unix/webapp/php_wordpress_lastpost*	No	No	Yes	
windows/http/altn_webadmin*	No	No	Yes	
windows/http/apache_modjk_overflow *	No	No	Yes	
windows/http/oracle9i_xdb_pass*	No	No	Yes	
windows/http/maxdb_webdbm_database*	No	No	Yes	

TABLE II DETECTION RESULTS FOR ATTACKS (GSQL STANDS FOR GREENSQL, AND DG STANDS FOR DOUBLEGUARD, * INDICATES ATTACK USING METASPLOIT)

ISSN (PRINT): 2393-8374, (ONLINE): 2394-0697, VOLUME-6, ISSUE-3, 2019

Word Press 2.3.1 had known privilege escalation vulnerability. As described in, there was a vulnerable check "if (strpos(\$ SERVER['PHP SELF'], 'wp-admin/') !== false) \$this->is admin = true;" that used the PHP str-pos() function to check whether the \$ SERVER['PHP SELF'] global variable contained the string "wp-admin/". If the strpos() function found the "wp-admin/" string within the

SERVER['PHP SELF'] variable, it would return TRUE, which would result in the setting of the "is admin" value to true. This ultimately granted the user administrative rights to certain portions of the web application. The vulnerable code was corrected to "if (is admin ()) \$this->is admin = true;" in a later version, which added a function to determine whether the user has administrative privilege. With the vulnerable code, an unauthorized user could forged input URL like a "http://www.myblog.com/index.php/wp-admin/" so as to set the value of variable \$this->is admin to TRUE. This would allow the unauthorized user to access future, draft, or pending posts that are administrator-level information.

According to our experimental results, Double Guard is able to identify this class of attacks because the captured administrative queries do not match any captured HTTP re-quest. In addition, the crafted URLs also violate the mapping model of Double Guard, triggering an alert. In contrast, Snort fails to generate any alert upon this type of attack, as does GreenSQL. There are other privilege escalation vulnerabilities, such as the ones listed in NVD, which prevent both a network IDS like Snort or a database IDS from detecting attacks against these vulnerabilities. However, by looking at the mapping relationship between web requests and database queries, Double Guard is effective at capturing such attacks.

Fig 8: A trained mapping from web request to database queries

Hijack Future Session Attack (Web Server aimed

attack): Out of the four classes of attacks we discuss, session hijacking is the most common, as there are many examples that exploit the vulnerabilities of Apache, IIS, PHP, ASP, and cgi, to name a few. Most of these attacks manipulate the HTTP requests to take over the web server. We first ran Nikto. As shown in our results, both Snort and Double Guard detected the malicious attempts from Nikto. As a second tool, we used Metasploit loaded with various HTTP based exploits. This time, Snort missed most of these attack attempts, which indicates that Snort rules do not have such signatures. However, Double-Guard was able to detect these attack sessions. Here, we point out that most of these attacks are unsuccessful, and Double-Guard captured these attacks mainly because of the abnormal HTTP requests. Double Guard can generate two classes of alerts. One class of alerts is generated by sessions whose traffic does not match the mapping model with abnormal database queries. The second class of alerts is triggered by sessions whose traffic violates the mapping model but only in regards to abnormal HTTP requests; there is no resulting database query. Most unsuccessful attacks, including 404 errors with no resulting database query, will trigger the second type of alerts. When the number of alerts becomes overwhelming, users can choose to filter the second type of alerts because it does not have any impact on the backend database. Last, GreenSQL cannot detect these attacks.

Double Guard is not designed to detect attacks that exploit vulnerabilities of the input validation of HTTP requests. We argue that, if there is no DB query, this class of attacks cannot harm other sessions through the web server layer because of the isolation provided by the containers. However, as we pointed out in Section III-D, XSS cannot be detected nor mitigated by Double Guard since the session hijacking does not take place at the isolated web server layer.

Injection Attack: Here we describe how our approach can detect the SQL injection attacks. To illustrate with an ex-ample, we wrote a simple PHP login page that was vulnerable to SQL injection attack. As we used a legitimate username and password to successfully log in, we could include the HTTP request in the second line of Figure 8.

INTERNATIONAL JOURNAL OF CURRENT ENGINEERING AND SCIENTIFIC RESEARCH (IJCESR)

We normalized the value of 'admin' and '123456', and repeated the legitimate login process a few times during the training phase. The mapping model that was generated is shown in Figure 8 (S stands for a string value), where the generalized HTTP request structure maps to the following SQL queries. After the training phase, we launched an SQL injection attack that is shown in Figure 9. Note that the attacker was not required to know the user name and password because he/she could use an arbitrary username the password 1' or '1=1, which would be evaluated as true.

The HTTP request from the SQL injection attacker would look like the second line in Figure 9. The parameter shown

GET:/sq	linjection.php?username=guess& (password=1%27+or+%271%3D1)	
	ized caputred HTTP request: linjection.php?username=S&passwo	ord=S
SELECT	ized caputred DB query: * FROM users WHERE username='S' (password='S' or 'S')	AND

Fig 9: The resulting queries of SQL injection attack

in the box is the injected content. After normalizing all of the values in this HTTP request, we had the same HTTP request as the one in Figure 8. However, the database queries we received in Figure 9 (shown in box) do not match the deterministic mapping we obtained during our training phase.

In another experiment, we used sqlmap to attack the websites. This tool tried out all possible SQL injection combinations as a URL and generated numerous abnormal queries that were detected by DoubleGuard. GreenSQL was also effective at detecting these attacks, which shows its ability to detect SQL injection attacks. Regarding Snort, although it is possible to write user-defined rules to detect SQL injec-tion attack attempts, our experiments did not result in Snort reporting any SQL injection alerts.

SQL injection attacks can be mitigated by input valida-tion. However, SQL injection can still be successful because attackers usually exploit the vulnerability of incorrect input validation implementation, often caused by inexperienced or careless programmers or imprecise input model definitions. We establish the mappings between HTTP requests and database queries, clearly defining which requests should trigger which queries. For an SQL injection attack to be successful, it must change the structure (or the semantics) of the query, which our approach can readily detect.

Direct DB attack: If any attacker launches this type of attack, it will easily be identified by our approach. First of all, according to our mapping model, DB queries will not have any matching web requests during this type of attack. On the other hand, as this traffic will not go through any containers, it will be captured as it appears to differ from the legitimate traffic that goes through the containers. In our experiments, we generated queries and sent them to the databases without using the web server containers. Double Guard readily captured these queries. Snort and GreenSQL did not report alerts for this attack.

VI. CONCLUSION

We presented an intrusion detection system that builds models of normal behavior for multi-tiered web applications from both front-end web (HTTP) requests and back-end database (SQL) queries. Unlike previous approaches that correlated or summarized alerts generated by independent IDSes, Double Guard forms container-based IDS with multiple input streams to produce alerts. Such correlation of different data streams provides a better characterization of the system for anomaly detection because the intrusion sensor has a more precise normality model that detects a wider range of threats. We achieved this by isolating the flow of information from each web server session with a lightweight virtualization. Furthermore, we quantified the detection accuracy of our approach when we attempted to model static and dynamic web requests with the back-end file system and database queries. For static websites, we built a well-correlated model, which our experiments proved to be effective at detecting different types of attacks. Moreover, we showed that this held true for dynamic requests where both retrieval of information and updates to the back-end database

occur using the web-server front end. When we deployed our prototype on a system that employed Apache web server, a blog application and a MySQL back-end, DoubleGuard was able to identify a wide range of attacks with minimal false positives. As expected, the number of false positives depended on the size and coverage of the training sessions we used. Finally, for dynamic web applications, we reduced the false positives to 0.6%.

ACKNOWLEDGEMENTS

We thank all the faculty members of computer science department – MVGR College of Engineering for their constant invaluable support. Our special thanks to GITAM University without which this project would not be possible. We dedicate this to our family members for personal reinforcement and encouragement in the times of needfulness.

REFERENCES

- [1]http://www.sans.org/top-cyber-security-risks/.
- [2]http://web.nvd.nist.gov/view/vuln/detail?vulnId =CVE-2010-4332.
- [3]http://web.nvd.nist.gov/view/vuln/detail?vulnId =CVE-2010-4333.
- [4]autobench.

http://www.xenoclast.org/autobench/.

- [5]Common vulnerabilities and exposures. http://www.cve.mitre.org/.
- [6]Five common web application vulnerabilities. http://www.symantec.

com/connect/articles/five-common-web-

application-vulnerabilities.

- [7]greensql. http://www.greensql.net/.
- [8]httperf.

http://www.hpl.hp.com/research/linux/httperf/.

- [9]http load. http://www.acme.com/software/http load/.
- [10]Joomla cms. http://www.joomla.org/.
- [11]Linux-vserver. http://linux-vserver.org/.
- [12]metasploit. http://www.metasploit.com/.
- [13]nikto. http://cirt.net/nikto2.
- [14]Openvz. http://wiki.openvz.org.
- [15]Seleniumhq. http://seleniumhq.org/.
- [16]sqlmap. http://sqlmap.sourceforge.net/.
- [17]Virtuozzo containers. http://www.parallels.com/products/pvc45/.
- [18]Wordpress. http://www.wordpress.org/.
- [19]Wordpress

http://core.trac.wordpress.org/ticket/5487.

- [20]C. Anley. Advanced sql injection in sql server applications. Technical report, Next Generation Security Software, Ltd, 2002.
- [21]K. Bai, H. Wang, and P. Liu. Towards database firewalls. In DBSec 2005.
- [22]B. I. A. Barry and H. A. Chan. Syntax, and semantics-based signature database for hybrid intrusion detection systems. Security and Commu-nication Networks, 2(6), 2009.
- [23]D. Bates, A. Barth, and C. Jackson. Regular expressions considered harmful in client-side xss filters. In Proceedings of the 19th international conference on World wide web, 2010.
- [24]M. Christodorescu and S. Jha. Static analysis of executables to detect malicious patterns.
- [25]M. Cova, D. Balzarotti, V. Felmetsger, and G. Vigna. Swaddler: An Approach for the Anomaly-based Detection of State Violations in Web Applications. In RAID 2007.
- [26]H. Debar, M. Dacier, and A. Wespi. Towards a taxonomy of intrusion-detection systems. Computer Networks, 31(8), 1999.
- [27]V. Felmetsger, L. Cavedon, C. Kruegel, and G. Vigna. Toward Au-tomated Detection of Logic Vulnerabilities in Web Applications. In Proceedings of the USENIX Security Symposium, 2010.
- [28]Y. Hu and B. Panda. A data mining approach for database intrusion detection. In H. Haddad, A. Omicini, R. L. Wainwright, and L. M. Liebrock, editors, SAC. ACM, 2004.
- [29]Y. Huang, A. Stavrou, A. K. Ghosh, and S. Jajodia. Efficiently tracking application interactions using lightweight virtualization. In Proceedings of the 1st ACM workshop on Virtual machine security, 2008.
- [30]H.-A. Kim and B. Karp. Autograph: Toward automated, distributed worm signature detection. In USENIX Security Symposium, 2004.
- [31]C. Kruegel and G. Vigna. Anomaly detection of web-based attacks. In Proceedings of the 10th ACM Conference on Computer and Communication Security (CCS '03), Washington, DC, Oct. 2003. ACM Press.
- [32]Lee, Low, and Wong. Learning fingerprints for a database intrusion detection system. In ESORICS: European Symposium on Research in Computer Security. LNCS, Springer-Verlag, 2002.

bug.

INTERNATIONAL JOURNAL OF CURRENT ENGINEERING AND SCIENTIFIC RESEARCH (IJCESR)

- [33]Liang and Sekar. Fast and automated generation of attack signatures: A basis for building self-protecting servers. In SIGSAC: 12th ACM Conference on Computer and Communications Security, 2005.
- [34]J. Newsome, B. Karp, and D. X. Song. Polygraph: Automatically generating signatures for polymorphic worms. In IEEE Symposium on Security and Privacy. IEEE Computer Society, 2005.
- [35]B. Parno, J. M. McCune, D. Wendlandt, D. G. Andersen, and A. Perrig. CLAMP: Practical prevention of large-scale data leaks. In IEEE Symposium on Security and Privacy. IEEE Computer Society, 2009.
- [36]T. Pietraszek and C. V. Berghe. Defending against injection attacks through contextsensitive string evaluation. In RAID 2005.
- [37]S. Potter and J. Nieh. Apiary: Easy-to-use desktop application fault containment on commodity operating systems. In USENIX 2010 Annual Technical Conference on Annual Technical Conference.
- [38]W. Robertson, F. Maggi, C. Kruegel, and G. Vigna. Effective Anomaly Detection with Scarce Training Data. In Proceedings of the Network and Distributed System Security Symposium (NDSS), 2010.
- [39]M. Roesch. Snort, intrusion detection system. http://www.snort.org.
- [40]A. Schulman. Top 10 database attacks. http://www.bcs.org/server.php? show=ConWebDoc.8852.
- [41]R. Sekar. An efficient black-box technique for defeating web application attacks. In NDSS. The Internet Society, 2009.

- [42]A. Seleznyov and S. Puuronen. Anomaly intrusion detection systems: Handling temporal relations between events. In RAID 1999.
- [43]Y. Shin, L. Williams, and T. Xie. SQLUnitgen: Test case generation for SQL injection detection. Technical report, Department of Computer Science, North Carolina State University, 2006.
- [44]A. Srivastava, S. Sural, and A. K. Majumdar. Database intrusion detection using weighted sequence mining. JCP, 1(4), 2006.
- [45]A. Stavrou, G. Cretu-Ciocarlie, M. Locasto, and S. Stolfo. Keep your friends close: the necessity for updating an anomaly sensor with legitimate environment changes. In Proceedings of the 2nd ACM Workshop on Security and Artificial Intelligence, 2009.
- [46]G. E. Suh, J. W. Lee, D. Zhang, and S. Devadas. Secure program execution via dynamic information flow tracking. ACM SIGPLAN Notices, 39(11), Nov. 2004.
- [47]F. Valeur, G. Vigna, C. Krugel," and R. A. Kemmerer. A comprehensive approach to intrusion detection alert correlation. IEEE Trans. Depend-able Sec. Comput, 1(3), 2004.
- [48]T. Verwoerd and R. Hunt. Intrusion detection techniques and approaches. Computer Communications, 25(15), 2002.
- [49]G. Vigna, W. K. Robertson, V. Kher, and R. A. Kemmerer. A stateful intrusion detection system for world-wide web servers. In ACSAC 2003. IEEE Computer Society.
- [50]G. Vigna, F. Valeur, D. Balzarotti, W. K. Robertson, C. Kruegel, and E. Kirda. Reducing errors in the anomaly-based detection of webbased attacks through the combined analysis of web requests and SQL queries. Journal of Computer Security, 17(3):305–329, 2009.